

DONOR INSTRUCTIONS

Need help? For assistance, please contact mcc@charities.org

Ways to Donate

Online: Recurring payroll deduction or one-time credit card, debit card, or electronic check

MAKE YOUR PLEDGE IN FIVE EASY STEPS!



MD GIVES, INSPIRES HOPE

Dear State Employees and Retirees,

Get Started: Sign In

We are pleased to announce the launch of the 2021 Maryland Charity Campaign (MCC), the state's annual charitable workplace giving program. This year's theme is **MD Gives, Inspires Hope,** and we are asking you to participate and help us make a difference in our communities.

The COVID-19 pandemic took a significant toll on Maryland communities and across the globe. I was increditly proud of the generosity of our state employees and refrees who raised more than \$2 million during last year's campaign and provided relief to those who needed fit must. Your contributions to the 2021 MCC will continue to help neighbors in our state, nation, and around the world.

Your donations will support more than 1,000 participating charities in the 2021 MCC, and will empower organizations to improve the lives of individuals, families, and communities. The variety of charities participating in this year's campaign include finding a cure for various diseases as well as helping the hungry, seriors, and veterans.

Your compassion and generosity demonstrate the strength of our state, and we encourage you to donate to the 2021 MCC by visiting the campaign's website.

Thank you for your continued service to our state and for opening your hearts to help those in need. We are honored to serve beside you as we continue changing Maryland for the better.

Sincerely,





Your Donation's Impact

Charities in Action

Step 1: Login and Setup Your

Profile

- To get started, visit <u>https://mcc.maryland.gov</u> and click "Give Now" button. You will be to the online giving portal for the Maryland Charity Campaign (MCC).
- Click "Get Started: Sign In."

State employees and retirees who participated in the 2020 MCC

- If you are a State employee or retiree who gave online last year, you may click "Log in Here" and use the credentials you created in 2020 to log in and access the site.
- For login assistance, you may click the link at the bottom of the "Get
- Started: Sign In" page for assistance or visit <u>http://impact.ac/mccforgotpw</u> (URL is all lowercase) and click "Forgot Password."

State retirees who did NOT participate in the 2020 MCC

 If you are a State retiree and did not previously register to contribute online, but wish to do so this year, please contact the Help Desk for assistance at 571-458-1072.



Thank you for giving to causes you love through the Maryland Charity Campaign!

All Employees and Retirees must create a new account if they did not participate in the 2020 Campaign. To begin, follow the instructions below:

RETURNING USERS (STATE EMPLOYEES & RETIREES):

Please LOG IN HERE using the same username and password you created in the 2020 Campaign.

IF YOU NEED TO REGISTER:

STATE EMPLOYEES: REGISTER HERE.

RETIREES: Please contact the Help Desk at (571) 458-1072 to create your account.

Need Help? For log in assistance, please click HERE to submit your request.

State employees who did NOT participate in the 2020 MCC

- If you are a State employee and you did not create an account in 2020, you must create a new account. This new account process ensures that the username is unique and that the email address has not already been validated for an existing user.
- To begin creating your account, click on the link after "State Employees: Register Here." Enter a username, your email address on file in Workday, and a password.
- Passwords must have at least one non-alphanumeric character, a digit (0-9), and lowercase and uppercase letters.
- Then click "Sign Up."
- If you are not an employee in the Workday system (MAIF, IWIF, MENV, USM Foundation employees), please use your work email address.

Create Giving Account

Create your new MCC giving account by entering a username, email, and password below. Please use the email address on file in Workday or you will encounter issues.

- Once you have registered and created a username and password, you will receive a verification email. You must confirm your email address by clicking the link in the verification email to continue.
- If you need assistance, please complete the Giving Portal Login Help Request • Form at https://impact.ac/2021mccloginhelp (URL is all lowercase), and you will receive a response within Reply Reply Torward B" Attachment 24 business hours.
- Once you have confirmed the email address, the next time you click the Sign In button from the MCC giving portal, you can click on the "Log In Here" link for State employees who are "Returning Users."
- Once you are logged in, your username will display in the upper right corner of the screen.
- Click "Give Now" to start the pledge process.

Donors WITH Giving History:

If you participated in the 2020 MCC, your online payroll giving history has already been loaded into the giving site. If you would like to support a new nonprofit this year, then you can select the "Start a New Gift and Designations" option. Alternatively, you can easily renew (or edit) your payroll gifts from last year by clicking "Renew a Gift from Last Year" to proceed.

If you choose to renew a gift, on the next screen you will have the option to keep your donation at the same dollar amount as last year or edit the amount. Once you have made your gift selections, click "Make Changes" to complete your transaction. Note: Online payroll gifts are the only donations that are renewable.

Whether you renew a gift from last year or start a brand new gift this year, you will next be asked to "Edit your profile." Information you enter will be provided to the nonprofits you support through this Campaign so they can acknowledge your gift upon your request. The email address listed in your profile is also where the confirmation email will be sent upon completion of your donation. You should keep a copy of this email for tax purposes.

Select "Continue" when you have finished updating your contact information.

Note: If any prior year donations are not reflected in your giving history, it may be due to one of the following reasons:

- a. You gave by credit/debit card, electronic check, or paper check.
- b. You gave to a charity that is not eligible in the current Campaign year. Charities that are not listed may not have applied or may not be eligible to participate.

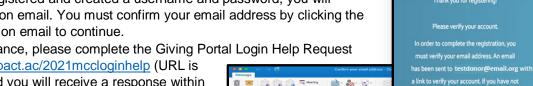
c. You gave by paper pledge. Only online pledges are retained in the giving portal.

To obtain pledge history, please contact Donor Services Help Desk by any of the following methods:

Option 1 = Email: mcc@charities.org

Option 2 = Phone: 571-458-1072

Option 3 = Donor Services Help Desk: www.charities.org/support

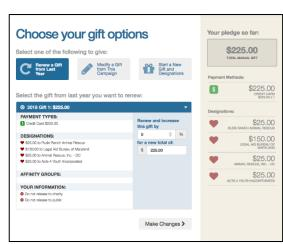


StratusLIVE <accounts@st Tuesday, August 18, 2020 at 3 To: Tamara Bibby

Stratus Live

Hey TamaraTester,

We're ready to activate



Stratus

Donors WITHOUT Giving History:

After clicking "**Pledge Now**" from the landing page, you will be asked to "**Edit your profile**." If you opt in at the end of the giving process,

information you enter will be provided to the nonprofits you support through this Campaign so they can acknowledge your gift. The email address listed in your profile is the same email address to which your confirmation email will be sent upon completion of your donation. You should keep a copy of this email for tax purposes.

Select "**Continue**" when you have finished updating your contact information.

Step 2: Select a Payment Method

You may support your favorite nonprofits online via the following payment methods:

- Payroll Deduction
- Credit Card or Debit Card
- Electronic Check

Click "**Add**" to choose a payment method. You will then see a screen prompting you to set up your gift payment frequency and amount based on the payment method you selected. **NOTE:** To donate using multiple payment methods, please complete all donations for each payment method in separate transactions. For example, if you select "Payroll Deduction," choose all the charities you would like to support via payroll deduction and complete the donation process. After you submit your payroll deductions donations, then go back and select a different payment method, for example "Credit Card," then choose the charities you would like to support by credit card, and complete the donation process for those charities.

Payroll Deduction: The amount you enter is the amount you would like deducted from your paycheck *each pay period.*

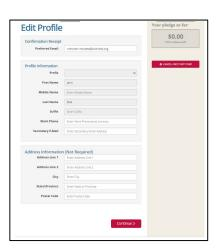
- Once you enter an amount, it will automatically use the number of pay periods to calculate your total annual gift. That information will display on the right side of your screen under the "Your Pledge So Far" section.
- **2.** In the next step, you will allocate the total annual gift amount between your designated charities.

▼ Payroll	\$0.00 × Your pledge so far:
Recurring payroll deductions will be deducted from your first paycheck in Januar Amount Per Period Pay Periods 26	2000. \$312.00 TOTAL ANNUAL GIFT
	Payment Methods:
O Add payment method	\$ \$312.00 PAYROLL \$12.00 x 28
< Previous	Continue > O CANCEL AND START OVER

Credit Card or Debit Card:

- The amount you enter is the <u>total annual gift</u> amount you would like to donate. That information will display on the right side of your screen under the "Your Pledge So Far" section.
- 2. In the next step, you will allocate that total annual gift amount between your designated charities.

		\$0.00 ×	Your pledge s	o far:
All credit card fees will incur a per transaction fee of 2.5% by your cervier.		\$500		
Total Annual Gift	\$ 0 \$10.00 minimum		Payment Methods:	
Credit Card Type	 Visa MasterCard AmericanExpress Discover 		S	\$500.00 CREDIT CARD
Credit Card Number			O CANCEL AND	START OVER
Credit Card CCV				
Expiration Date	Month 1 • Year	19 -		
	O Add payment method			
< Previous		Continue >		



Electronic Check:

- 1. The amount you enter is the *total annual gift* amount you would like to donate.
- 2. For information on how to locate banking information, click the icon next to "Bank Account."
- 3. Be sure to check the box at the bottom to authorize the transaction.

Once you have finished entering your payment method preferences, click "Continue" to find charities to support.

You can always return to this step later in the process to adjust the total amount you would like to donate.

Step 3: Choose Your Favorite Charities to Support

To find charities to support:

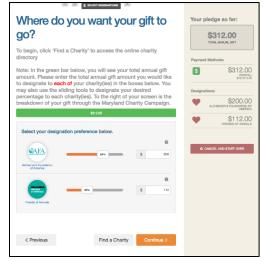
Click the "Find a Charity" button.

- A pop-up box will appear. Use the charity name, city, state/territory, or Employer Identification Number (EIN) search features to find a specific charity or click through the alphabetical list.
- You can select as many charities to support as you would like. As you find charities you want to support, click "Add" and they will appear highlighted in blue under "Selected Charities."

iearch by Charity Name	8	8	8	
earch by City	MCC Undesignated Fund	100 Black Men of Maryland	2nd Chance Dutreach Ministry	A Wider Circle
	AAGR	-	(3)	
earch by State/Territory	and the second		X	ACCION
Select. Y	AACR Foundation for the Preve.	Abendoned Children's Fund	Accessible Resources for Indep	ACCION International
arch by EIN				
	H 4 0 2 3 4 5 6 7 8 9	10 • •		1 - 8 of 992 items
Search				
cted Charities				
A Wider Circle 0 100 Black Men of N	laryland			
			Add to designations	

- Click the orange "Add to Designations" button. The organization(s) you selected will now display on your list of designations.
- 4. Next, allocate your total pledge amount between the charities you added to your list of designations. To specify how much money to donate to each, use the slider tool or enter the exact amount in the donation box next to the charity.
- 5. If you do not designate a charity, your donation will be considered as undesignated funds. Undesignated funds are not designated to a specific MCC charity by a donor and/or are moneys raised during special events. The Executive Order requires undesignated funds to be distributed proportionally among the participating charities based upon the percentage of funds designated to each charity.

To adjust the total annual amount you would like to pledge, click the "**Previous**" button to return to the payment method screen. The charities you selected will all remain saved on your list until you are ready to submit your pledge.

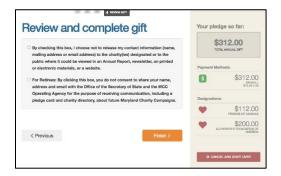


When you have finished allocating your donation between charities, click "Continue."

Electronic Check		\$0.00 ×			
Total Annual Gift	S 0				
Bank Account ()					
	Routing Number				
	Account Number				
	Verify Account Number	Check Number			
	Account Holder	Janik Name			
Billing Address					
	Otreet Address				
	City				
	Zip Code				
Contact	Phone Number 8	davidstathis+mootest1			
	Orivers License Number				
I Authorize This Transaction					

Step 4: Submit Your Pledge

- You will have one final chance to review your gift and designations, and will be able to select whether your gifts remain anonymous or grant permission to share your contact information with the charity(ies) you selected.
- 2. Click "Finish" to submit your pledge.



Step 5: Repeat Process to Make Additional Donations or to Modify Your Gift

If you would like to make additional donations or edit your pledge, you may edit your payroll donations anytime during the Campaign enrollment period. To cancel or modify a credit card, debit or electronic check donation, please contact America's Charities at 571-458-1072 or mcc@charities.org.

- 1. Log into the pledge site and click "Pledge Now."
- 2. You will be given two options:
 - a. **"Modify a gift from this Campaign."** If you would like to edit a payroll deduction pledge you already submitted, select **Modify A Gift...**open your existing pledge and make your edits. You can only modify a gift while the campaign is activly open.
 - i. You *MUST* complete all steps of the pledge process to return the gift to a completed status, **otherwise the gift will not be processed**. Modifications to credit card, debit card or electronic check donations must be made through America's Charities at 571-458-1072 or <u>MCC@charities.org</u>.
 - ii. **"Start a new gift and designation."** Select this option if you would like to make a new credit card or new payroll donation.
- 3. Once you select an option, follow steps 1-4 from this guide to complete your pledge.

Need Help? For assistance, please:

- Email: <u>mcc@charities.org</u>
- Call: 571-458-1072
- Visit: <u>www.charities.org/support</u>
- For login issues with the giving portal, complete the Login Help Request Form: <u>http://impact.ac/2021mccloginhelp</u> (URL is all lowercase)